An Efficient Fire Sprinkler System Based on Ultrasonic Distance Measurement

Jitu Prakash Dhar, Md. ManjurulGani, and Md. Saiful Islam Department of Electrical & Electronic Engineering, CUET, Chittagong, Bangladesh Email: jituprakashdhar@gmail.com, gani.cuet@gmail.com, saiful05eee@gmail.com

Abstract—The main objective of this paper is to develop a distance measurement system for a smoke detector circuit to measure the distance of fire. This ultrasonic distance measurement system will calculate the time of flights (TOF) of the reflected echoes from the smoke particle of fire. The reflected echoes are cross-correlated with the transmitted pulses to find the distance. The measured distance should be given to smoke detector by the sensor signal processing and then the fire sprinkler system can be activated through this triggering signal. The fire sprinkler system will spray required amount of water only in that particular fire originating place according to the measured distance. This proposed system is designed to reduce the extent of fire-spreading in an efficient way so that it can protect the properties and lives from further fire hazards.

Index Terms—cross-correlation, fire sprinkler, Gaussian noise, linear estimation, minimum mean square error (MMSE), random noise, smoke detector, wiener filter

I. INTRODUCTION

Different case studies in Scottsdale, Arizona and United States show that properties of millions of dollars are damaged due to the absence of proper fire protection systems [1], [2], [3]. The effect of fire is more dangerous when people are asleep at night and their houses do not have fire sprinkler systems. In terms of fire engineering, it is a basic need to measure the distance of fire to protect the people from fire and smoke. Basically, most of the people died from inhaling carbon monoxide which is a major component of smoke. Smoke is a by-product of fire which consists of carbon and other particles in the air when something is burning [4].

Smoke detectors are one of the amazing inventions to detect fire location [5]. Ordinary smoke detectors are cheap because they don't contain signal processing equipments. Previous smoke detection systems did not have perfect operational reliability [6]. Thus they results in false alarming in the event of fire. Therefore, they sometimes can't detect the accurate fire distance when the fire is dispersing. A study in Ontario, Canada shows that 21% fire protection systems did not operate because they could not detect the smoke originating area [7].

In this paper, a ultrasonic distance measurement system is proposed which can be integrated to the smoke detector to measure the distance of moving fire accurately. The system also contains a wiener filter to remove noise signals from the received echoes.

The ultrasonic distance measurement depends on pulse-echo method, which evaluates the TOF of the ultrasonic waves [8], [9], [10]. TOF is the time interval between the transmission of pulse and reception of the reflected echoes from smoke [11]. It is determined from the time of the peak in the cross-correlated signal between the transmitted and received signals [12]. Besides, the reflected signal from smoke is interrupted by different kinds of atmospheric noises of the hot environment. However, if we know the acoustic velocity of the travelling pulse, then we can measure the distance of fire from the product of TOF and the velocity [11]. Thus the proposed system improves the performance of the traditional fire detection system. Furthermore, the performance of the system is compared with the output from the system without a wiener filter and shows better resolution in distance measurement.

The rest of the paper is organized as: in section 2, Literature review of the wiener filter and cross correlation operation is discussed. In section 3, the proposed smoke detector system is analyzed. In section 4, simulation outputs are discussed. Finally, in section 5, the performance of the system is concluded.

II. LITERATURE REVIEW

A. Wiener Filter:

If x(n) is an input signal consisting of a desired signal, s(n) and noise signal, w(n), then we need to design a filter that removes the additive noise while preserving the desired signal s(n) [13]. Hence we need to use a signal estimated linear filter which approximates the desired signal d(n). The construction of the filter can be shown as Fig. 1:

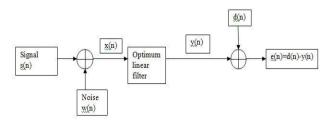


Figure 1. Wiener filter model

Manuscript received July 1, 2017; revised December 1, 2017.

The input signal to the filter can be written as x(n)=s(n)+w(n) and the output is y(n). The difference between the filter output and desired signal is the error signal, e(n)=d(n)-y(n). We have three cases here [13]:

- 1. If d(n)=s(n), the linear estimation is called filtering.
- 2. If d(n)=s(n+D), where D > 0, the linear estimation is called signal prediction.
- 3. If d(n)=s(n-D), where D > 0, the linear estimation is called signal smoothing

Wiener filter considers only filtering and prediction. This criterion used for optimizing the filter impulse response h(n) is the minimization of the mean-square error which provides smooth mathematical manipulation of the signals. All signals such as d(n), s(n) & w(n) etc are assumed to have zero mean and wide-sense stationary. This optimum linear filter having minimum mean square error (MMSE) is called a wiener filter. Wiener filter compares the frequency characteristics of the signals and noises. It is a two dimensional adaptive noise removal filter. It calculates the signal mean, standard deviation and variance. If noise variance is not given, wiener filter uses the average of all the local estimated variances. Then, it gives output by minimizing the error signal e(n).

B.Cross Correlation Operation

Let us consider that, x(n) is the transmitted narrow band signal and r(n) is the received signal. We can write the received signal as:

$$\mathbf{r}(\mathbf{n}) = \alpha \mathbf{x}(\mathbf{n} - \mathbf{D}) + \mathbf{w}(\mathbf{n}). \tag{1}$$

Where, α = attenuation co-efficient of the atmosphere, D = Time of Flight and w(n) = noise signal generated from the atmosphere. Attenuation increases with frequency which in turn distorts the received signal [11]. The crosscorrelation function between x(n) and r(n) at time t is calculated as:

$$Cxr(t) = \sum_{n=-\infty}^{\infty} r(n)x(n+t)$$
$$= \sum_{n=-\infty}^{\infty} \{\alpha x(n-D) + w(n)\}x(n+t)$$
$$= \sum_{n=-\infty}^{\infty} \{\alpha x(n-D)x(n+t) + w(n)x(n+t)\}$$

 $= \alpha Cxx(t - D) + Cwx(t)$ But, Cwx(t) = 0 and Cxx(t) = $\sum_{n=-\infty}^{\infty} x(n)x(n-t)$. Then we get from the above expression:

$$Cxr(t) = \alpha Cxx(t - D).$$
 (2)

At time t = D the cross-correlation function reached its peak value and from equation (2) we can write it's expression as the following equation:

$$Cxr(D) = \alpha Cxx(0).$$
 (3)

The time found from equation (3) is the TOF of the pulses. This data contains the time information for further calculation.

III. PROPOSED SMOKE DETECTOR SYSTEM

Depending on the methodology described above, we can make a block diagram of the total distance measurement system as shown in Fig. 2. The cross-correlation process is a recursive process of the single bit signals prior to which the multi-bit signals are turned into single bit signals. Smoothing of the received signal is done by wiener filter.

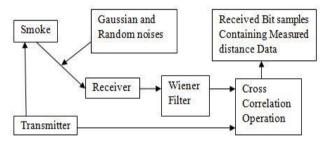


Figure 2.Proposed Block Diagram of the Efficient Smoke detector System.

An important feature of this proposed scheme is it can measure the accurate distance to activate the fire sprinkler which extinguishes the fire only in that particular fire originating place. So the scheme contains the feature of selectivity which means that it activates as small number of fire sprinkler systems as possible and properly measure the fire position with accuracy.

To design this smart smoke detector system, the whole system is divided into the following four steps:

Step 1: Smoke detection by ultrasonic transmitter:

At first an ultrasonic transmitter circuit transmits pulses towards the smoke. In normal cases, if there is no smoke in the room, the reflected pulse will bounce back in the same pattern. At that time, the sensor of the smoke detector will not remain active by keeping the fire alarm switch open. But when smoke generates from fire, the smoke particle will scatter the pulse and it will also be affected by thermal noises.

Step 2: Noise reduction by wiener filter:

The scattered pulses of the received signal are basically affected by the Gaussian noises and random noises which are generated from heat [14], [4]. The receiver receives this signal and sends it to wiener fitter to remove those high frequency noises. The wiener filter performs prediction and smoothing operation on the scattered pulses. The detailed procedure of the filtering action is discussed in section II.

Step 3: Fire position detection:

The cross-correlation function is executed between the transmitted signal and the received filtered signal to find the TOF [15]. The time of the peak of the cross-correlated signal is the TOF of the echoes. The distance is determined from the measured velocity and the measured bit samples TOF data.

Step 4: Activation of fire extinguisher:

At last, the measured distance is sensed by the fire sprinkler system which is connected to a reliable water source and fire alarm system [16]. Hence, it sprays water towards the appropriate distance of fire and closes the fire alarm circuit to sound the horn and make the operating people alert of the fire.

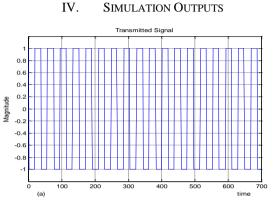


Figure 3. Transmitted pulse from transmitter.

Fig. 3 shows the transmitted pulses from the transmitter and figure 4 shows the scattered pulses which are received in the receiver. Fig. 4 shows that the reflected echoes from the smoke is affected by thermal noises.

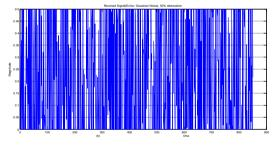


Figure 4. Received Signal in Receiver.

Fig. 5 shows the cross correlated signal between the transmitted pulses and the received echoes. It shows several peaks in the cross-correlated signal, which encounters errors in measuring the accurate distance. Therefore, the system will not be effective in measuring the fire distance.

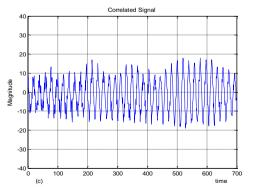


Figure 5. Cross-correlated signal containing measured distance bit samples without wiener filter.

Fig. 6 shows the wiener filtered output signal. The filter removes considerable amount of thermal noises from the received signal. Fig. 7 shows the cross-correlated signal between the transmitted pulses and the filtered signal. The peak of the cross-correlated signal is found at around t=500samples. From which we can determine the TOF easily.

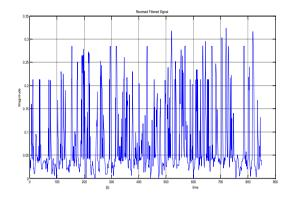


Figure 6. Wiener filtered output signal.

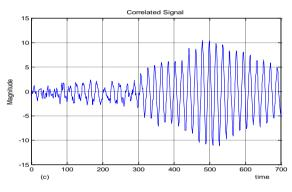


Figure 7. Cross-correlated signal containing measured distance bit samples with wiener filter.

V. CONCLUSION

In this paper, an efficient system is proposed to measure the distance of the fire source for a smoke detector system. The transmitted signal and the received signal are cross-correlated with and without a wiener filter. Proper smoothing operation is carried out by the filter to measure the distance for actuating the fire sprinkler system. We can extinguish the fire immediately by properly actuating the fire sprinkler system which prevents fire-spreading and thus protect the properties. The proposed smoke detector system can serve this purpose with a low cost signal processing unit in an efficient and selective way. Thus, the operational reliability of this system is improved with a great extent. In future, it can enable us to realize a real time distance measurement system for a smoke detector integrated with a servomotor operated transmitter.

ACKNOWLEDGMENT

This work is supported by Chittagong University of Engineering & Technology (CUET).

REFERENCES

- "AUTOMATIC SPRINKLERS, A 10 year study, A detailed history of the effects of the automatic sprinkler code in scottsdale, Arizona", Copyright 1997 - Assistant Chief Jim Ford -Rural/Metro Fire Department, Scottsdale, Arizona.
- [2] M. J. Karter, "Fire Loss in the United States During 2009," NFPA Fire Analysis and Research Division, Quincy, Mass., August 2010.
- [3] "FIRE PROTECTION AND SAFETY: THE NEXT 25 YEARS", A White Paper Report for the Fire Protection Research Foundation "Next 25 Years Conference" held on November 17 & 18, 2008 at the Ronald Reagan Building, Washington DC.
- O. O. Khalifa, AmaAlbagul, S. Khan, Md. RafiqulIslam, "Wireless smoke detection system", Conference Paper June 2008 DOI: 10.1109/ICCCE.2008.4580637 Source: IEEE Xplore.
- [5] M. Mitchell-"Implementing A Smoke Detector With The MSP430F2012," Application Report SLAA335–October 2006.
- [6] R. W. Bukowski, E. K. Budnick, and C. F. Schemel, "Estimates of the operational reliability of fire protection systems," ICFRE3, October 4-8, 1999, 87-98pp.
- [7] "Fire Sprinkler Systems' Implementation in Residential Occupancies Case Study: Application in Ontario Homes", David Alkerton, M03-58-9842 University of Cincinnati, College of Applied Science, Political and Legal Foundations of Fire Protection, Instructor: Lawrence T. Bennett Esq. Tuesday, January 19, 2010.
- [8] H. Wu, F. Zhang, S. Cao, et al. "Absolute distance measurement by intensity detection using a mode-locked femtosecond pulse laser." *Opt. Exp*, 2014, vol. 22, no. 9, pp. 10380-10397.
- [9] S. Hirata, M. K. Kurosawa, T. Katagiri, "Cross correlation by single bit signal processing for ultrasonic distance measurement," IEICE Trans. Fundamentals, vol.E91-A, no. 4, pp. 1031-1037, April 2008.
- [10] T. F. Wu, J. S. Guo, "Absolute distance measurement with the fiber femtosecond optical frequency comb." *JISDM*, Vienna, 2016.
- [11] D. Marioli, C. Narduzzi, C. Offelli, D. Petri, E. Sardini, and A. Taroni, "Digital time-of-flight measurement for ultrasonic sensors," IEEE Trans. Instrumentation and Measurement, vol. 41, no. 1, Feb., 1992, pp. 93-97.
- [12] A. Nakhmani and A. Tannenbaum, "A new distance measure based on generalized image normalized cross-correlation for robust video tracking and image recognition," *Pattern RecognitLett.* 2013 February 1, vol. 34, no.3, pp. 315–321.
- [13] J. G. Proakis, D. G. Manolakis, "Digital signal processingprinciples, algorithms and applications," Fourth Edition.
- [14] https://en.wikipedia.org/wiki/Johnson%E2%80%93Nyquist_noise.
 [15] H. Matsuo, T. Yamaguchi, and H. Hachiya, "Target detectability using coded acoustic signal in indoor environments," *Jpn. J. Appl.*

Phys., vol. 47, May, 2008, pp. 4325-4328.

[16] H. Fujisaka, M. Sakamoto and Morisue-"Bit stream signal processing circuits and their applications," *IEICE Trans. Fundamentals*, Vol.E85-A, No.4, pp.117-122, April 2002



Jitu Prakash Dharreceived the B. Sc degree in Electrical and Electronic Engineering from Chittagong University of Engineering and Technology, Chittagong-4349, Bangladesh in 2015. After that, he joined the Dept. of Electrical and Electronic Engineering of the Chittagong University of Engineering & Technology, Chittagong, Bangladesh. His research interest includes Digital Signal Processing, Optical Communication& Digital algorithms.



Md. ManjurulGanireceived the B. Sc degree in Electrical and Electronic Engineering from Chittagong University of Engineering and Technology, Chittagong-4349, Bangladesh in 2015. After that, he joined the Dept. of Electrical and Electronic Engineering of the Chittagong University of Engineering & Technology, Chittagong, Bangladesh. His research interest includes Digital Signal Processing, Renewable Energy.



MdSaiful Islam received the B. Sc degree in Electrical and Electronic Engineering from Chittagong University of Engineering and Technology, Chittagong-4349, Bangladesh in 2010. After that, he joined the Dept. of Electrical and Electronic Engineering of the Premier University Chittagong, Chittagong, Bangladesh. He has completed M. Sc and Ph.D. from the University of Ulsan in 2014 and 2016, respectively. After completing the Ph.D., he

joined the Department of Electrical and Electronic Engineering of Daffodil International University, Dhaka, Bangladesh as an Assistant Professor. Currently, he is an Assistant Professor of Department of Electronics and Telecommunication Engineering at Chittagong University of Engineering and Technology, Chittagong, Bangladesh. His research interest includes Signals and Systems, Digital Signal Processing, Fault Detection and Diagnosis, Artificial Intelligent.